Audi A8 Fitting Locations

No. 201 / 1 Edition 02.2003

Relay and fuse carrier in electronics box, front passenger's footwell

Position of relays and fuses

- 1 Entry and footwell lighting relay (J348)
- 2 Hot air blower single fuse (S25, 40 A)
- 3 Seat adjustment thermo-fuse 1 (S44, 30 A)
- 4 Seat adjustment thermo-fuse 2 (S80, 30 A)
- 5 Daytime driving light switch-on relay (J90)
- 6 Driving lights relay (Litronic) (J336)

Relay and fuse carrier in electronics box, front passenger's footwell

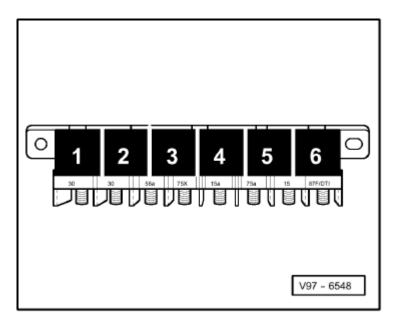
1 3 4 5 2

Central electrics - front side

Position of relays and fuses

- 1 X contact relief relay (J59)
- 2 Dual tone horn relay (J4)
- 3 Headlight washer system relay (J39)
- 4 Starter inhibitor relay (J207)
- Starter inhibitor and reversing light relay (J226)
- 5 Automatic intermittent wash/wipe relay (J31)
- 6 Fuel pump relay (J17)

WI-XML Page 2 of 13



WI-XML Page 3 of 13

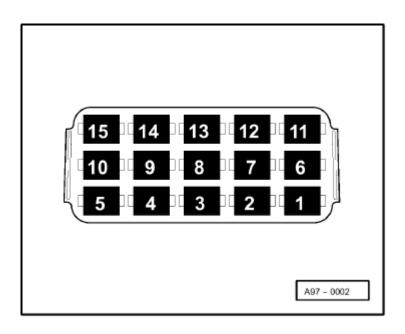
Audi A8 Fitting Locations No. 201 / 2

Relay carrier in electronics box, front passenger's footwell

Position of relays

Item - Designation Adapter colour

- 1 Bulb monitoring device (J123) (position 1 and 6) brown
- 2 Automatic sliding sunroof close relay (J356) green
- 3 Fresh air blower relay (J13) black
- 4 Solar cell isolation relay (J309) red
- 5 Entry and footwell lighting relay (J348) white
- 6 Bulb monitoring device (J123) (position 1 and 6) brown
- 7 Auxiliary heater relay (J8) brown
- 8 Daytime driving light change-over relay (J89) grey
- 9 Fog light relay (J5) yellow
- 10 Exterior mirror fold system control unit (J351) (position 10 and 15) black
- 11 Selector lever lock control unit (J221) grey
- 12 Servotronic control unit (J236) red
- 13 Selector lever illumination diode (J443) black
- 14 Magnetic coupling relay (J44) blue
- 15 Exterior mirror fold system control unit (J351) (position 10 and 15) black



WI-XML Page 4 of 13

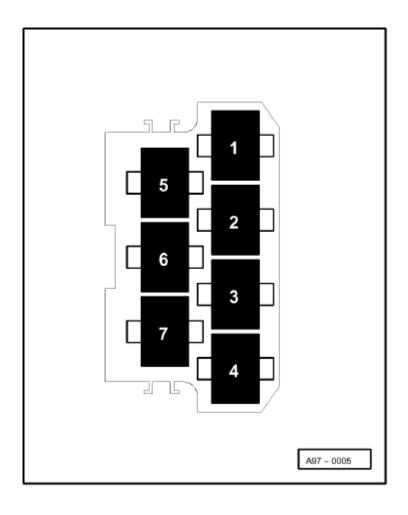
Audi A8 Fitting Locations No. 201 / 3

Connector point in electronics box, plenum chamber

Connector assignment

Item - Colour From wiring harness To wiring harness

- 1 black Dash panel/engine compartment Engine/gearbox V6/V8
- 2 brown Dash panel/engine compartment Engine/gearbox V6/V8
- 3 red Dash panel/engine compartment Engine/gearbox V6
- 4 blue Dash panel/engine Engine/gearbox V6/V8
- 5 yellow Dash panel/engine Engine/gearbox V6/V8
- 6 purple Dash panel/engine Engine/gearbox V6/V8
- 7 green Dash panel/engine Engine/gearbox V6/V8



WI-XML Page 5 of 13

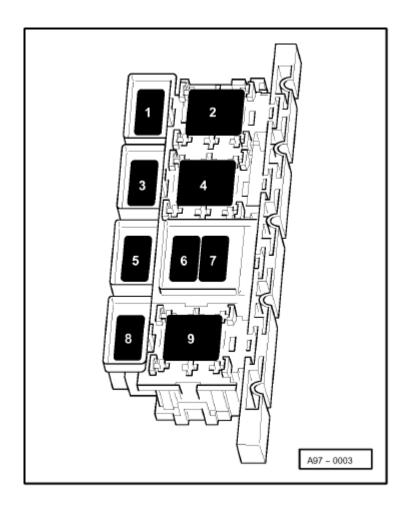
Audi A8 Fitting Locations No. 201 / 4

Relay and fuse carrier in electronics box, plenum chamber

Position of relays and fuses

Item - Designation Fuse

- 1 Automatic gearbox fuse (S113) 15 A
- 2 Immobilizer relay I (J341)
- 3 Automatic gearbox fuse (15a) (S114) 15 A
- 4 Motronic current supply relay (J271)
- 5 Control element fuse (S117) 15 A
- 6 Injector fuse (S116) 15 A
- 7 Ignition coil terminal 15 fuse (S115) 15 / 20 A
- 8 Vacant
- 9 Vacant



WI-XML Page 6 of 13

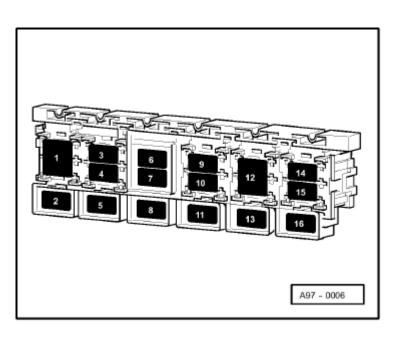
Audi A8 Fitting Locations No. 201 / 5

Relay and fuse carrier in luggage compartment, right

Position of relays and fuses

Item - Designation Fuse

- 1 Terminal 30 junction box (TV2)
- 2 ABS hydraulic pump fuse (S53) 50 A
- 3 Heated seats single fuse (S38) 20 A
- 4 Terminal 30 fuse trailer towing (S77) 20 A
- 5 Vacant
- 6 ABS valves fuse (S54) 25 A
- 7 Radio fuse (S92) 15 / 20 A
- 8 Second battery fuse (S65) 60 A
- 9 Telephone fuse (S119) 15 A
- 10 Vacant
- 11 Vacant
- 12 Battery isolation relay (J7)
- 13 Vacant
- 14 Seat adjustment fuse (S45) 20 A
- 15 Vacant
- 16 Vacant



WI-XML Page 7 of 13

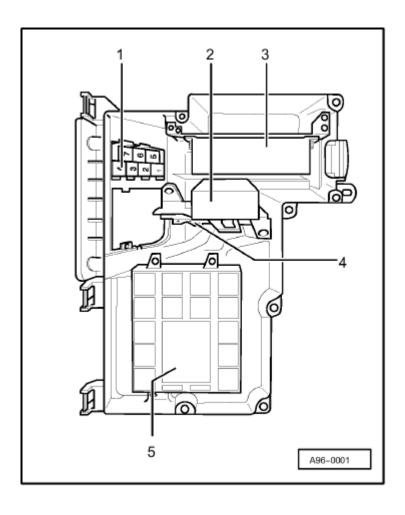
Audi A8 Fitting Locations No. 201 / 6

Electronics box in plenum chamber

Assignment

Item - Designation

- 1 7-pin connector, connector point, electronics box, plenum chamber
- 2 Cruise control system control unit (J213)
- 3 Automatic gearbox control unit (J217)
- 4 Relay and fuse carrier, electronics box, plenum chamber
- 5 Overrun boost control unit (J191), Motronic control unit (J220)



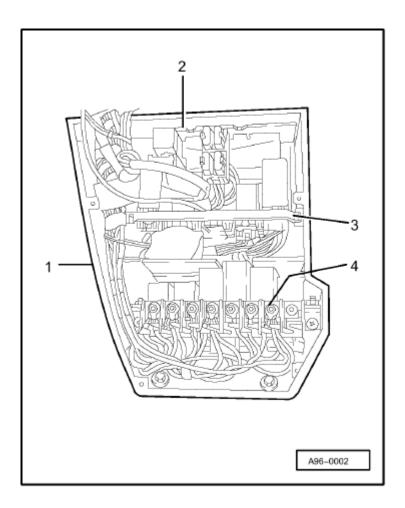
WI-XML Page 8 of 13

Audi A8 No. 201/7 **Fitting Locations**

Electronics box in front passenger's footwell

- Item Designation
 1 Electronics box, plenum chamber
 2 Relay and fuse carrier

 - 3 Relay carrier, electronics box in front passenger's footwell
 - 4 Central electrics



WI-XML Page 9 of 13

Audi A8 Fitting Locations No. 201 / 8

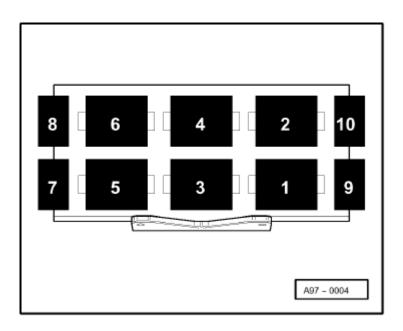
Relay carrier under shelf on driver's side

Position of relays and fuses

Item - Designation

- 1 Radiator fan relay (J26)
- 2 Radiator fan 2nd speed relay (J101)
- 3 Control unit for electric windows and sliding sunroof (J139)
- 4 Control unit for electric windows and sliding sunroof (J139)
- 5 Automatic window closing relay (J261)
- 6 Hazard warning light relay (J2)
- 7 Electric window thermo-fuse (S43, 30A)
- 8 Automatic window closing thermo-fuse (S99, 30A)
- 9 Vacant
- 10 Vacant

Radiator fan 3rd speed relay (J135) is located on ABS control unit (J104).



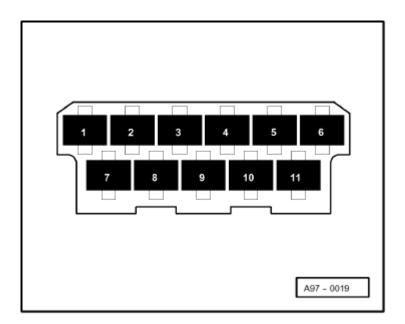
WI-XML Page 10 of 13

Audi A8 Fitting Locations No. 201 / 9

Connector point, wheelhouse, right

Item - Colour From wiring harness To wiring harness

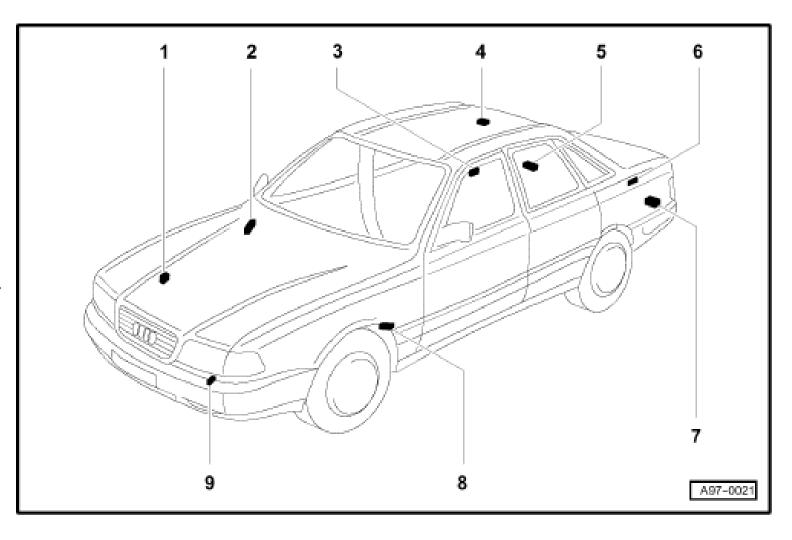
- 1 white Dash panel/engine compartment Vehicle interior
- 2 green Dash panel/engine compartment Vehicle interior
- 3 grey Dash panel/engine compartment Vehicle interior
- 4 Vacant
- 5 brown Dash panel/engine compartment Vehicle interior
- 6 purple Dash panel/engine compartment Air vents
- 7 Vacant
- 8 Vacant
- 9 Vacant
- 10 Vacant
- 11 red Interior light Vehicle interior



Audi A8 Fitting Locations No. 201 / 10

List of earth points

- 1 Earth point, engine compartment, right, under longitudinal member
- 2 Earth point, right A pillar, above connector point
- 3 Earth point, right luggage compartment floor, front
- 4 Earth point, right D pillar, centre
- 5 Earth point, luggage compartment, right, under rear light
- 6 Earth point, bracket for aerial motor
- 7 Earth point, luggage compartment, left, under rear light
- 8 Earth point, left A pillar
- 9 Earth point, engine compartment, left, on front longitudinal member

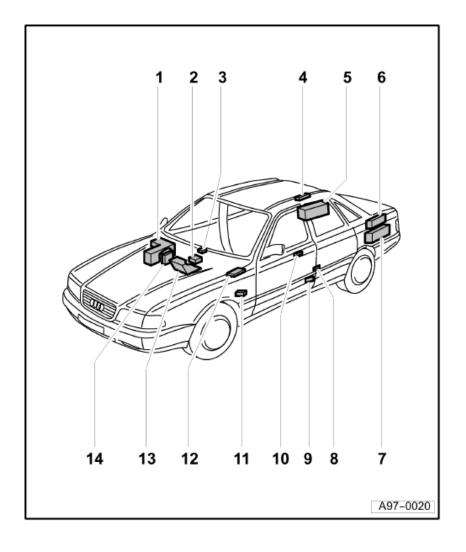


WI-XML Page 12 of 13

Audi A8 Fitting Locations No. 201 / 11

Fitting locations of individual components

- 1 Electronics box in plenum chamber
- Cruise control system control unit J213
- 2 Airbag control unit J234
- 3 Diagnostic connector in centre console, under ashtray
- 4 Relay and fuse carrier, luggage compartment, right
- 5 Battery / additional battery
- 6 Anti-theft alarm system horn H8
- Control unit for interior monitoring
- Frequency divider for telephone
- Aerial motor
- 7 Bracket for control units
- Amplifier for Bose sound system R12
- CD changer R41
- Telephone transmitter and receiver unit R36
- 8 Mirror memory control unit J267, B pillar, driver's side
- 9 Steering column/belt height adjustment control unit J352, under carpet, driver's seat (rear section)



WI-XML Page 13 of 13

Audi A8 Fitting Locations No. 201 / 12

Fitting locations of individual components

- 10 Heated lock cylinder control unit J210
- 11 Relay under shelf on driver's side (auxiliary relay carrier at wheelhouse, left)
- 12 ABS control unit J104 and radiator fan 3rd speed relay J135, under shelf on driver's side
- 13 Electronics box, front passenger's footwell
- 14 Fuse box, right A pillar, behind trim in front passenger's footwell

